# "Students First"

# Northern Marianas College



# FACT BOOK

#### **Table of Contents**

Vision Statement	1
Mission Statement	1
Officers of the Associated Students of NMC	1
Members of the Board of Regents	1
Management Team	2
College Council	2
Faculty Senate	2
Staff Senate	3
History of the College	3 - 4
Past Presidents	4
College Memberships	4
Accreditation	4
Student Profile	5 - 10
Employee Profile	11 - 12
Revenues and Appropriations	13 - 15
Expenditures	16 - 17
Tuition and Fees, Financial Aid, Programs of Study, Admissions	18 - 19
Recognition Awards	20
Data Sources	20
NMC Campus (Saipan)	21

#### **Vision Statement**

The Northern Marianas College will be recognized for its excellence in education and student success. The College will be the primary choice of the people of the Commonwealth seeking higher education, preparing for the job market, and pursuing career advancement and personal growth opportunities.

The College, in partnership with the Commonwealth's secondary schools, business groups, and governmental agencies will contribute to an educational system that enhances economic development and quality of life as the Pacific region moves into the new millennium. The College will be recognized for its ability to provide to its community the highest quality of teaching, customer service, student development programs, research-based evaluation of programs and services, and access to innovative technology.

Continuous improvement, concepts, and principles will be identifiable aspects of the College's operational processes.

#### **Mission Statement**

The mission of Northern Marianas College shall be to provide the best quality and meaningful post secondary and adult educational opportunities for the purpose of improving the quality of life for the individual and for the Commonwealth as a whole. The College shall be responsible for providing education in the areas of adult and continuing education, post secondary and adult vocational education and professional development for the people of the Commonwealth. (Article XV of the CNMI Constitution)

#### Officers of the Associated Students of NMC (ASNMC)

Lawrence Camacho, President Keolester Buenpacifico, Vice President Lauren Jardinero, Secretary Annette Castro, Treasurer

#### **Members of the Board of Regents**

Juan T. Lizama, Chairperson Elaine Hocog-Orilla, Vice-Chairperson Frank Rabauliman, Treasurer Andrew Orsini, Regent Maria (Malua) Peter, Regent William Torres, Regent

#### **Honorary Members**

Lawrence Camacho, Honorary Student Regent John Griffin, Ph.D., Honorary Faculty Regent , Honorary Staff Regent

#### **Management Team**

Sharon Y. Hart, Ph.D., President

Dave Attao, Dean of Administration

Barbara (Bobbie) Merfalen, Dean of Academic Programs and Services

Leo Pangelinan, Dean of Student Services

Galvin Deleon Guerrero, Director of Institutional Effectiveness

Frankie Eliptico, Director of External Relations

John Manalo, Human Resources Manager

Roy Greenland, Acting Director of the School of Education

Lawrence Camacho, ASNMC President

John Griffin, Ph.D., Faculty Senate President

, Staff Senate President

#### College Council

Frankie Eliptico, Director of Institutional Advancement (Facilitator)

David J. Attao, Acting Dean of Community Programs and Services

Barbara K. Merfalen, Dean of Academic Programs

Leo Pangelinan, Dean of Student Services

Rogelio L. Madriaga, Chief Financial and Administrative Officer

Galvin Deleon Guerrero, Director of Institutional Effectiveness

Eric Abragan, Acting Director of Information Technology

Maria Aguon, Program Coordinator, Tinian Instructional Site

Martin Mendiola, Program Coordinator, Rota Instructional Site

Lawrence Camacho, President, Associated Students of NMC (ASNMC)

Maria Calilong, Vice President, ASNMC

John Griffin, President, Faculty Senate (Chair, Business Department)

John Cook, Vice President, Faculty Senate (Library Services)

Rik Villegas, Faculty Representative appointed by Faculty Senate

(Instructor, Business Department)

Theresa Taylor, Faculty Senate Member (Educational Talent Search)

Mr. John Cox, Faculty Senate Member (Instructor, Nursing Department)

Mr. Roy Greenland, Faculty Senate Member (Instructor, School of Education)

Dawn Chrystal (DC) Revilla, President, Staff Senate (Finance and Budget Office)

Marie Coleman, Staff Senate Member (Finance and Budget Office)

Frank Norita, Staff Senate Member (Rota Instructional Site)

Merrill Ayuyu, Staff Senate Member (Tinian Instructional Site)

#### **Faculty Senate**

John Griffin, President (At Large)

John Cook, Vice-President (At Large)

Amanda Angel, Secretary (School of Education)

John Cox, Academic Programs and Services Division

Theresa Taylor, Student Services Division

Velma Mafnas, Division of Community Programs and Services (COMPASS)

Roy Greenland, (At Large)

Matthew Pastula, (At Large)

Judy Torres, (At Large)

#### **Staff Senate**

Dawn Chrystal (DC) Revilla, President (Representing At Large)

Floyd Masga, Vice President (Representing the Division of Community Programs and Services)

Christina Cruz, Secretary/Treasurer (Representing the Division of Financial & Administrative Services)

Daisie Camacho, Member (Representing the Office of the President)

Frank Norita, Member (Representing Student Services -Upward Bound

Program [Rota])

Shirley Blas, (Representing the Academic Programs and

Services Division)

Merrill Ayuyu, (Representing At-Large)

Marie Coleman, (Representing At-Large)

Lisa Hacskaylo, (Representing At-Large)

#### **History of the College**

Northern Marianas College was established in May 1981 when Governor Carlos S. Camacho created the College as an official governmental entity through Executive Order #25. The Executive Order established the College as one of the divisions within the Commonwealth Department of Education. By mid-summer of 1981 the College was offering training programs for government employees and teachers of the public school system.

In January 1983 Public law 3-43 established NMC as a public, nonprofit corporation having the Board of Education as its governing board. In March of 1985 the passage of CNMI Public Law 4-34 made NMC a public corporation under the general governance of its own Board of Regents, and granted it autonomy in both fiscal and personnel matters. This law stipulated the mission of the college and designated NMC to serve as the land-grant college for the Commonwealth.

In November of 1985 the Second Constitutional Convention in the CNMI adopted a series of proposed amendments to the CNMI Constitution. Among them was Amendment 38 concerning education in the Commonwealth. Article 15, Section 2 of that proposed amendment provided for the establishment of Northern Marianas College, and stipulated that the College's Board of Regents should have autonomy in conducting its affairs. This amendment restated the mission of the college and guaranteed annual funding. Amendment 38, among others, was adopted by the people of the Commonwealth in a special election held in January of 1986.

In June 1985 the college received its initial accreditation from the Accrediting Commission for Community and Junior Colleges (ACCJC) of the Western Association of Schools and Colleges (WASC). The accreditation was reaffirmed in 1990, 1996, 2001, and 2009. In March 2001, the Accrediting Commission for Senior Colleges & Universities of WASC granted NMC initial accreditation for offering a Bachelor of Science degree in Elementary Education. This marked the first time in history of WASC that a two-year community college offered a four-year degree.

Since its beginning, NMC has focused on meeting the higher education and vocational training needs of the CNMI. From the times of its first program in teacher education, NMC has developed a comprehensive set of academic programs and services to meet the social, cultural, occupational and economic development needs of its island communities. Today, students are enrolled in various educational programs of study leading to Certificates of

#### History of the College, con't

Completion, Associate Degrees, and a Bachelor of Science in Education. In addition, there are hundreds of students enrolled in credit and non-credit, continuing adult education courses.

Throughout the years, more than 21,000 people have enrolled in regular NMC degree and certificate courses, over 3,250 persons have been awarded certificates and/or degrees in programs offered or coordinated by NMC; and more than 25,000 individuals have been served in our community through such programs as the Adult Basic Education, Continuing Education, and the Cooperative, Research, Extensions, and Education Service.

#### **Past Presidents**

Agnes M. McPhetres (1983 – 1999) Joaquin M. Sablan (1999 – 2002) Dr. Kenneth Wright (2002 – 2004) Antonio Deleon Guerrero (2004 – 2006) Dr. Carmen Fernandez (2007 – 2010) Dr. Sharon Y. Hart (2011-

#### Memberships

American Association of Community Colleges Association of Public and Land-Grant Universities Council for Higher Education Accreditation Pacific Postsecondary Education Council Western Association of Schools and Colleges

#### **Accreditation**

Accrediting Commission for Community and Junior Colleges, Western Association of Schools and Colleges

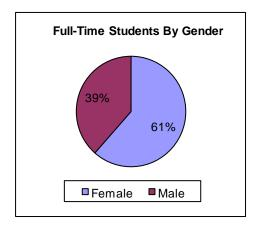
Accrediting Commission for Senior Colleges and Universities, Western Association of Schools and Colleges

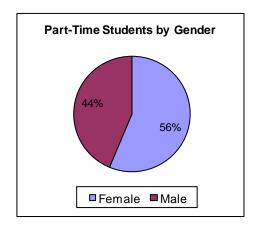
#### Fall 2011 Student Enrollment by Student Status, Gender, and Ethnicity

Unduplicated Headcount										
	Gender				Ethnicity					
Student Status	Sub- Total				Pac	2 or	0.1	Non- Res		
		Male	Female	Asian	Islander	more	Other	Alien		
Full-Time	920	355	565	229	526	42	19	104		
Part-Time	126	55	71	22	73	7	5	19		
Total	1046	410	636	251	599	49	24	123		
Percentage		39.2%	60.8%	24.0%	57.3%	4.7%	2.3%	11.8%		
First time*	287	126	161	96	153	17	3	18		

Source: Integrated Postsecondary Education Data System (IPEDS)

<sup>\*</sup>first-time certificate/degree-seeking students

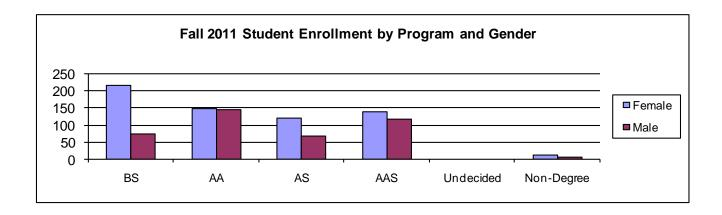




Fall 2011 Student Enrollment by Program, Gender, and Ethnicity

Unduplicated Headcount									
Students		Ge	nder		Ethnicity				
by						-		Non-	
Program*					Pac	2 or		Res	
	Total	Male	Female	Asian	Islander	more	Other	Alien	
BS	292	75	217	55	202	11	5	19	
AA	292	144	148	65	170	12	5	40	
AS	187	67	120	57	74	14	4	38	
AAS	257	117	140	73	146	10	6	22	
Undecided	0	0	0	0	0	0	0	0	
Non-Degree	18	7	11	1	7	2	4	4	

\*Degree Programs: BS: Bachelor of Science, AA: Associate in Arts, AS: Associate in Science, AAS: Associate in Applied Science Source: IPEDS



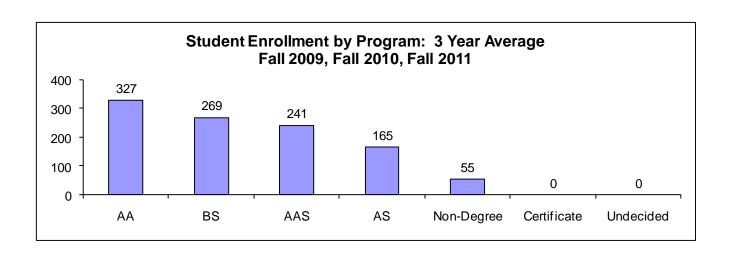
#### Student Enrollment by Program: 3 Year Trend - Fall 2009, Fall 2010, Fall 2011

Unduplicated Headcount									
	Fall 2009	%	Fall 2010	%	Fall 2011	%	3 Yr Ave	%	*3 Yr Var
BS	208	21%	306	27%	292	28%	269	25%	40.4
AA	343	35%	347	31%	292	28%	327	31%	-14.9
AS	132	13%	177	16%	187	18%	165	16%	41.7
AAS	196	20%	270	24%	257	25%	241	23%	31.1
Certificate	1	0%	0	0%	0	0%	0	0%	-100.0
Undecided	0	0%	0	0%	0	0%	0	0%	0.0
Non-Degree	109	11%	37	3%	18	2%	55	5%	-83.5
Total	989	100%	1137	100%	1046	100%	1057	100%	5.8

<sup>\*3</sup> year variance

BS: Bachelor of Science, AA: Associate in Arts, AS: Associate in Science, AAS: Associate in Applied Science

Source: IPEDS



#### Degrees and Certificates Awarded: 3 Year Trend - Academic Year 2009-10, 2010-11, 2011-12

Degrees	AY 2009-10	AY 2010-11	AY 2011-12
AA: Business	3	6	8
AA: Liberal Arts	35	55	47
AAS: Business Administration – Accounting	6	10	6
AAS: Business Administration – Business Management	5	10	9
AAS: Business Administration – Computer Applications	5	3	4
AAS: Criminal Justice	3	6	7
AAS: Hospitality Management	3	3	2
AS: Natural Resources Management	0	1	4
AS: Nursing	5	12	16
BS: Elementary Education	18	14	14
Total Degrees Awarded	83	120	117

Certificates	AY 2009-10	AY 2010-11	AY 2011-12
CC: Nursing Assistant*	1	0	1
CA: Hospitality Management*	0	0	0
Total Certificates Awarded	1	0	1

Degrees and Certificates	AY 2009-10	AY 2010-11	AY 2011-12
Total Degrees and Certificates Awarded	84	120	118

<sup>\*</sup>Programs placed on inactive status

Source: Office of Admissions and Records, NMC Catalogs

CA: Certificate of Achievement, CC: Certificate of Completion

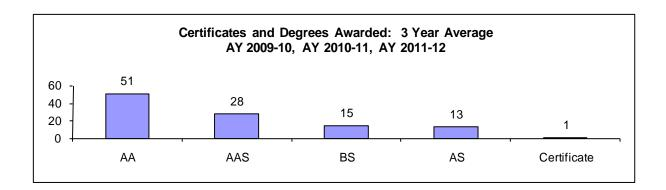
AA: Associate in Arts, AAS: Associate in Applied Science, AS: Associate in Science, BS: Bachelor of Science

#### Degrees and Certificates Awarded: 3 Year Trend - Academic Year 2009-10, 2010-11, 2011-12

Award	AY 09-10	%	AY 10-11	%	AY 11-12	%	3 Yr Ave	%	*3 Yr Var
BS	18	10%	14	11%	14	12%	15	14%	-22.2
AA	38	22%	61	47%	55	47%	51	48%	44.7
AS	5	3%	13	10%	20	17%	13	12%	300.0
AAS	23	13%	32	25%	28	24%	28	26%	21.7
Certificate	1	1%	0	0%	1	1%	1	1%	0.0
Total	85	49%	120	92%	118	100%	108	100%	38.8

<sup>\*3</sup> year variance

BS: Bachelor of Science, AA: Associate in Arts, AS: Associate in Science, AAS: Associate in Applied Science Source: Office of Admissions and Records



#### Financial Assistance: 3 Year Trend - Academic Year 2009-10, 2010-11, 2011-12

	AY 09-10	AY 10-11	AY 11-12
Number of Students	720	918	1000
Pell \$	\$2,623,870.00	\$3,688,471.00	\$4,022,379.00
FWS\$	\$23,593.58	\$24,207.85	\$41,464.00
SEOG \$	\$6,600.00	\$20,800.00	\$49,272.00
CACG \$	\$120,600.00	<u>\$211,050.00</u>	\$798,200.00
Total \$	\$2,774,663.58	\$3,944,528.85	\$4,911,315.00
Ave Aid per Student	\$3,853.70	\$4,296.87	\$4,911.32

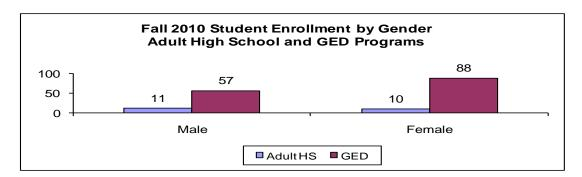
Source: Financial Aid Office

Adult Basic Education (ABE) Programs (some 2011-2012 figures are pending)

Fall 2010 Student Enrollment by ABE Program, Gender, and Ethnicity

Unduplicated Headcount								
		Gen	Gender Ethnicity					
ABE Program					Pac			
	Total	Male	Female	Asian	Islander	White	Other	
Adult HS	21	11	10	1	20	0	0	
GED	145	57	88	63	82	0	0	
Total	166	68	98	64	102	0	0	
Percentage		41.0%	59.0%	38.6%	61.4%	0.0%	0.0%	

Source: Adult Basic Education Office

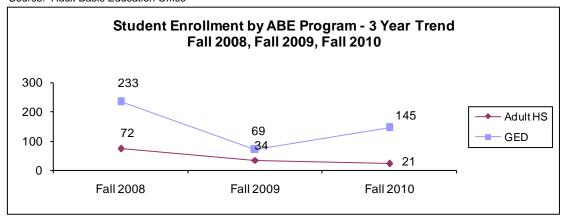


Student Enrollment by ABE Program: 3 Year Trend - Fall 2008, Fall 2009, Fall 2010

Unduplicated Headcount									
ABE Program	Fall 2008	%	Fall 2009	%	Fall 2010	%	3 Yr Ave	%	*3 Yr Var
Adult HS	72	70%	34	33%	21	13%	42	22%	-70.8
GED	233	226%	69	67%	145	87%	149	78%	-37.8
Total	305	296%	103	100%	166	100%	191	100%	-45.6

<sup>\*3</sup> year variance

Source: Adult Basic Education Office



#### GED Students Tested and Passed: 3 Year Trend - Academic Year 2008-09, 2009-10, 2010-11

Unduplicated Headcount			
GED Program	AY 2008-09	AY 2009-10	AY 2010-11*
Enrolled	233	103	*
Tested	27	44	*
Passed	8	12	*
% Passed	30%	27%	*

Source: Adult Basic Education Office

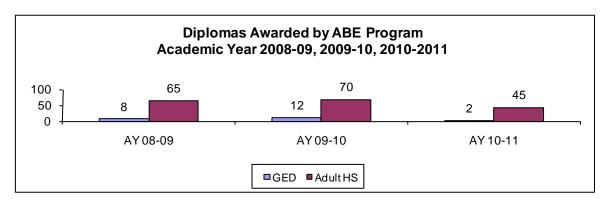
\*Pending

#### Diplomas Awarded: 3 Year Trend - Academic Year 2007-08, 2008-09, 2009-10

Diploma	AY 08-09	%	AY 09-10	%	AY 10-11	%	3 Yr Ave	%	*3 Yr Var
GED	8	11%	12	15%	2	4%	7	11%	-75.0
Adult HS	65	89%	70	85%	45	96%	60	89%	-30.8
Total	73	100%	82	100%	47	100%	67	100%	-35.6

\*3 year variance

Source: Adult Basic Education Office



#### **Community Development Institute (CDI) Programs**

# Student Enrollment in CDI Programs and Partnerships 3 Year Trend - Academic Year 2009-10, 2010-11, 2011-12

Unduplicated Headcounts						
CDI Programs and Partnerships	AY 09-10	AY 10-11	AY 11-12			
Community Services Courses	1436	*	1288			
Framingham State College M.Ed. in International Teaching Courses	23	23	21			
University of Guam SROTC Courses	58	53	45			

Source: Community Development Insitute

Framingham State College M.Ed. in International Teaching	AY 09-10	AY 10-11	AY 11-12
Number of Degrees Awarded	24	23	21

Source: Community Development Institute

\*Pending

#### **EMPLOYEE PROFILE**

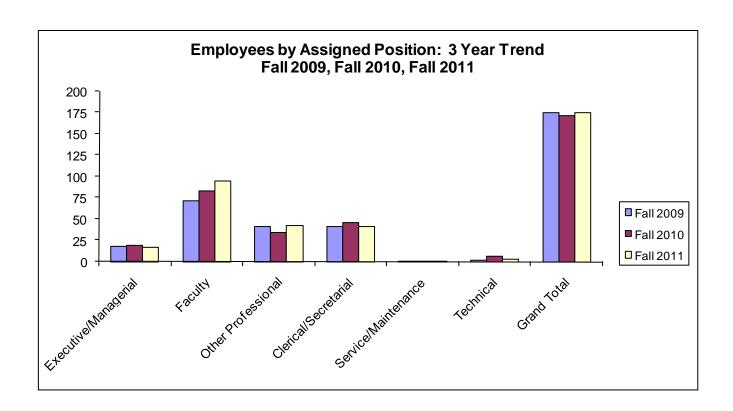
#### Employees by Assigned Position: 3 Year Trend - Fall 2009, Fall 2010, Fall 2011

Employees by Assigned Position	Fall 2009	Fall 2010	Fall 2011	3 Yr Ave	*3 Yr Var
Executive / Administrative and Managerial Staff	18	20	17	18	-0.06
Faculty (Full Time and Part Time: Instruction/Research/Public Service)	72	83	95	83	31.94
Other Professional	41	35	43	40	4.88
Clerical and Secretarial Staff	42	46	41	43	-2.38
Service / Maintenance Staff	1	1	1	1	0.00
Technical and Paraprofessionals	2	7	3	4	50.00
Grand Total Full Time and Part Time Employees	174	171	174	173	0.00

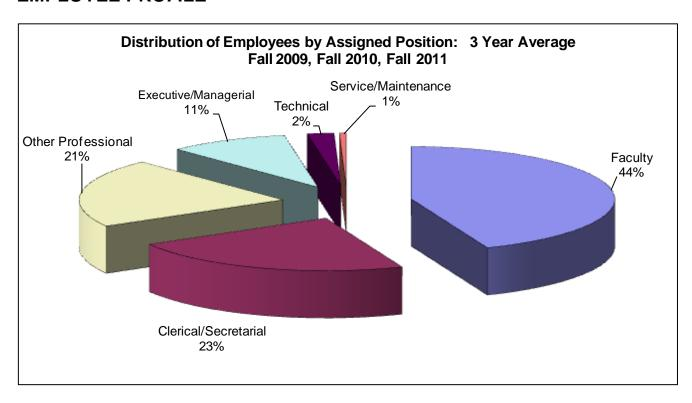
<sup>\*3</sup> year variance

NOTE: Adjunct Faculty are the only part-time employees at the College

Source: IPEDS



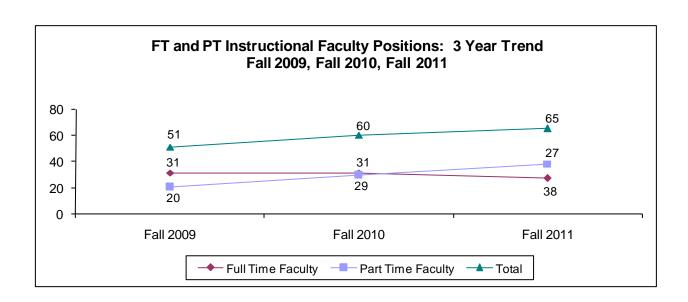
#### **EMPLOYEE PROFILE**



#### Instructional Faculty Positions - 3 Year Trend: Fall 2009, Fall 2010, Fall 2011

Instructional Faculty Positions	Fall 2009	Fall 2010	Fall 2011	3 Yr Ave	*3 Yr Var
Full Time Instructional Faculty	31	31	27	30	-12.9
Part Time (Adjunct) Instructional Faculty	20	29	38	29	90.0
Grand Total	51	60	65	59	27.5

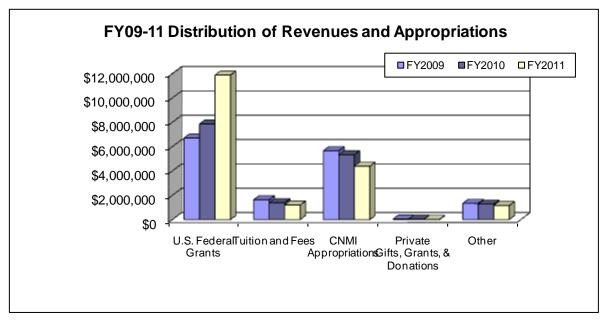
\*3 year variance Source: IPEDS

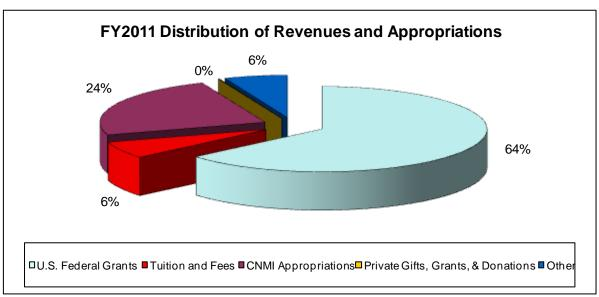


#### **REVENUES AND APPROPRIATIONS**

#### Total Revenue FY2009 - FY2011

Revenue Source	FY2009	%	FY2010	%	FY2011	%
U.S. Federal Grants	\$6,702,752	44%	\$7,848,780	50%	\$11,872,542	64%
Tuition and Fees	1,629,829	11%	1,386,475	9%	1,191,403	6%
CNMI Appropriations	5,657,018	37%	5,323,044	34%	4,385,111	24%
Private Gifts, Grants, & Donations	40,278	0%	25,640	0%	13,300	0%
Other	1,328,321	9%	1,271,010	8%	1,150,115	6%
Total	\$15,358,198	100%	\$15,854,949	100%	\$18,612,471	100%

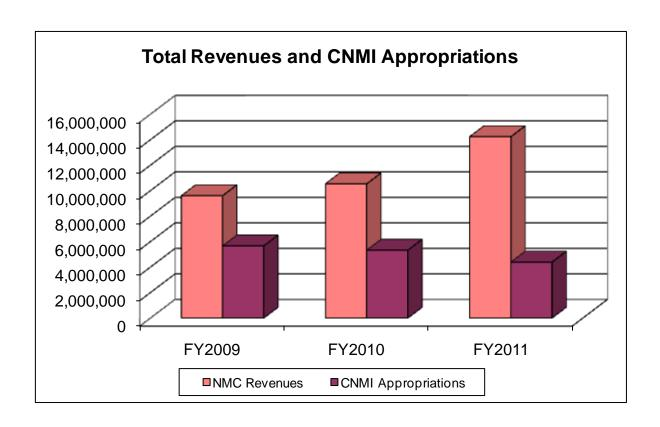




## **REVENUES AND APPROPRIATIONS**

#### **Total Revenue and CNMI Appropriations**

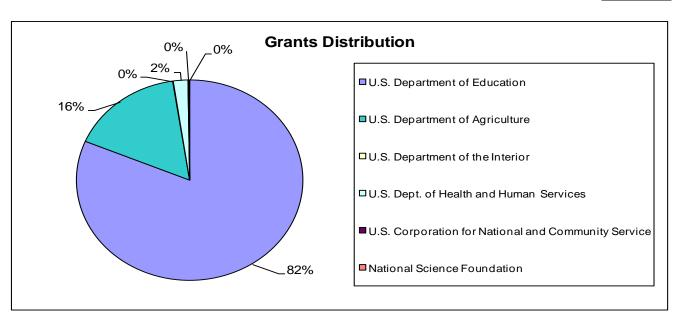
Revenue Source	FY2009	FY2010	FY2011
NMC Revenues	9,597,805	10,531,905	14,227,360
CNMI Appropriations	5,657,018	5,323,044	4,385,111
Total	15,254,823	15,854,949	18,612,471



## **REVENUES AND APPROPRIATIONS**

#### **Grant Activities FY2011**

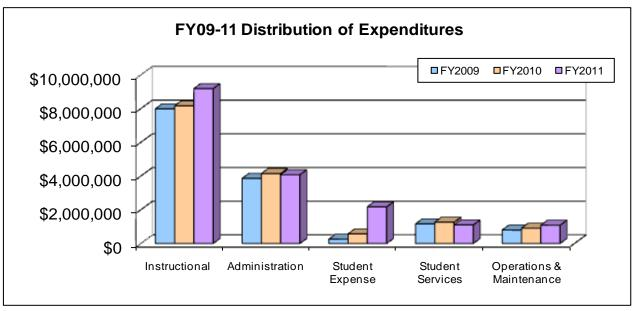
Federal Grantor Agency	Federal Project Title	Amount
U.S. Department of Education	Student Financial Assistance Programs	\$5,018,672
U.S. Department of Education	TRIO Programs	767,023
U.S. Department of Education	Adult Education Program	449,548
U.S. Department of Education	College Access Challenge Program	820,001
U.S. Department of Education	State Fiscal Stabilization Fund (SFSF)	2,600,761
	U.S. Department of Education	9,656,005
U.S. Department of Agriculture	Payments to Agricultural Experiment Stations Under the Hatch Act	\$555,782
U.S. Department of Agriculture	Cooperative Extension Services	1,113,062
U.S. Department of Agriculture	Sustainable Agriculture Research and Education	4,820
U.S. Department of Agriculture	Resident Instruction Program	91,399
U.S. Department of Agriculture	Specialty Crop Research Initiative	24,946
U.S. Department of Agriculture	Agriculture and Food Initiative (AFRI)	52,959
U.S. Department of Agriculture	Implementation of Western SARE Program Professional Dev Plan	13,458
U.S. Department of Agriculture	Grants for Agricultural Research, Special Research Programs	30,071
U.S. Department of Agriculture	Grants for Agricultural Research, Special Research Programs	18,745
U.S. Department of Agriculture	Improvement for Papaya Cultivars	11,680
U.S. Department of Agriculture	Islands of Opportunity Alliance	2,217
U.S. Department of Agriculture	Tech Transfer of Alternative Plant	` 12,339
	U.S. Department of Agriculture	1,931,478
	Economic, Social and Political Development of the Territories -NMC	
U.S. Department of the Interior	CEO Search Project	9,500
	U.S. Department of the Interior	9,500
	University Centers for Excellence in Developmental Disabilities	
U.S. Dept. of Health and Human Services	Education, Research and Services	166,104
U.S. Dept. of Health and Human Services	Area Health Education Center	81,458
	U.S. Department of Health and Human Services	247,562
U.S. Corporation for National and		
Community Service	Learn and Serve America - Higher Education	13,154
	U.S. Corporation for National and Community Service	13,154
U.S. Department of Commerce	Education and Human Resources	14,843
	National Science Foundation	14,843
	TOTAL	\$11,872,542

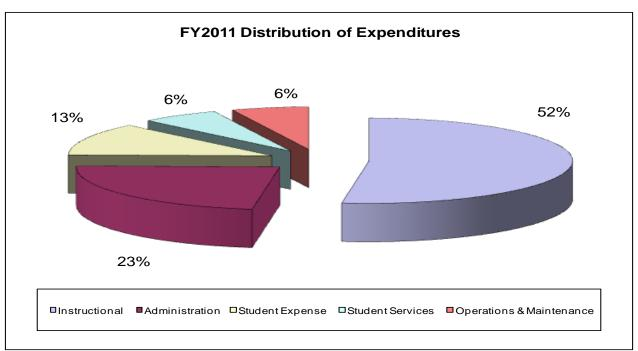


#### **EXPENDITURES**

#### **Total Expenditures FY2009 - FY2011**

Expenditure Type	FY2009	FY2010	FY2011
Instructional	\$7,982,318	\$8,157,717	\$9,182,069
Administration	3,855,472	4,144,506	4,074,056
Student Expense	249,742	564,548	2,169,359
Student Services	1,156,945	1,259,317	1,096,940
Operations & Maintenance	794,169	899,645	1,079,897
Total	\$14,038,646	\$15,025,733	\$17,602,321

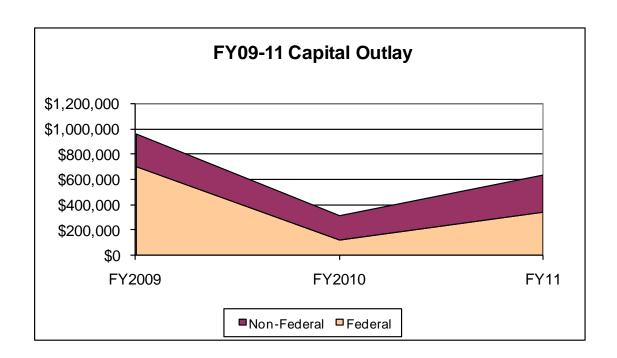




## **EXPENDITURES**

## Capital Outlay FY2009 - FY2011

FY2009	<u> </u>	FY2010	%	FY11	<u> </u>
\$700,637	73%	\$119,149	38%	\$339,698	54%
259,919	27%	192,965	62%	294,831	46%
\$960,556	100%	\$312,114	100%	\$634,529	100%
	\$700,637 259,919	\$700,637 73% 259,919 27%	\$700,637 73% \$119,149 259,919 27% 192,965	\$700,637 73% \$119,149 38% 259,919 27% 192,965 62%	\$700,637 73% \$119,149 38% \$339,698 259,919 27% 192,965 62% 294,831



#### **INFORMATION FOR STUDENTS: ACADEMIC YEAR 2012 – 2013**

#### **Tuition & Cost of Attendance**

#### **Tuition**

Resident \$95 per credit hour Nonresident \$190 per credit hour

#### **Cost of Attendance**

Full-Time Fall and Spring Semesters Only

#### **Living with Family**

Charges	Resident	Non-Resident
Tuition and Fees	2820	5100
Books and Supplies	1500	1500
Room and Board (with family)	4000	5600
Other	3200	3747
Total	\$11,520	\$15,947

#### **Not** Living with Family

Charges Tuition and Fees	Resident 2820	Non-Resident 5100
Books and Supplies	1500	1500
Room and Board (not with family)	5600	6400
Other	3200	3747
Total	\$13,120	\$16,747

Source: Financial Aid Office

#### **Financial Aid Information**

Contact: Daisy Manglona-Propst

Director, Financial Aid Office Tel: (670) 234-5498 ext. 1527

Fax: (670) 234-4967 Email: daisym@nmcnet.edu

Hours: 8:00 am – 4:30 pm, Monday-Friday

#### Federal Grants Available at NMC:

Pell Grant

Federal Work Study (FWS)

Supplemental Education Opportunity Grant (SEOG)

College Access Challenge Project Scholarship (for high school juniors and seniors, and first year

college students)

#### **US Military Programs Available:**

VA Educational Benefits Program US Army Reserve Tuition Assistance

My CAA (for military spouses)

## **INFORMATION FOR STUDENTS: ACADEMIC YEAR 2012 - 2013**

#### **Programs of Study**

#### **Bachelor of Science**

Education – Early Childhood Education Concentration

Education – Elementary Education Concentration

Education – Rehabilitation and Human Services Concentration

Education – Special Education Concentration

#### Associate in Arts

Business Liberal Arts

#### Associate in Science

Nursing

Natural Resources Management

#### Associate in Applied Science

Business Administration - Accounting Emphasis

Business Administration - Business Management Emphasis

Business Administration - Computer Applications Emphasis

**Criminal Justice** 

Hospitality Management

#### **Admissions Information:**

Contact: Rosaline Cepeda, Acting Director

Office of Admissions and Records Tel: (670) 234-5498 ext. 1524

Fax: (670) 234-4967

Email: rosalinec@nmcnet.edu

Hours: 8:00 am – 5:00 pm, Monday-Friday

For additional information, please visit our website at www.nmcnet.edu.

#### Recognition Awards Academic Year 2011-2012

Student of the Year: Keolester Buenpacifico

Staff of the Year: Loly Kingzio

Supervisor of the Year: Galvin Deleon Guerrero Instructional Faculty of the Year: Charlotte Cepeda

Non-Instructional Faculty of the Year: Judy Deleon Guerrero Torres Alumnus of the Year: Superior Court Associate Judge Joseph Camacho

#### **Data Sources**

The NMC Fact Book is designed to serve as a general reference for the NMC community, and contains basic information and data about the college and its students. These were compiled from the following sources:

NMC Annual Reports
NMC Catalog
NMC Audited Financial Reports
Integrated Postsecondary Education Data System (IPEDS) Surveys

Office of the President

Office of the Dean of Administration

Office of the Dean of Student Services

Office of the Dean of Academic Programs and Services

Office of the Director of Institutional Effectiveness

Office of the Director of Information Technology

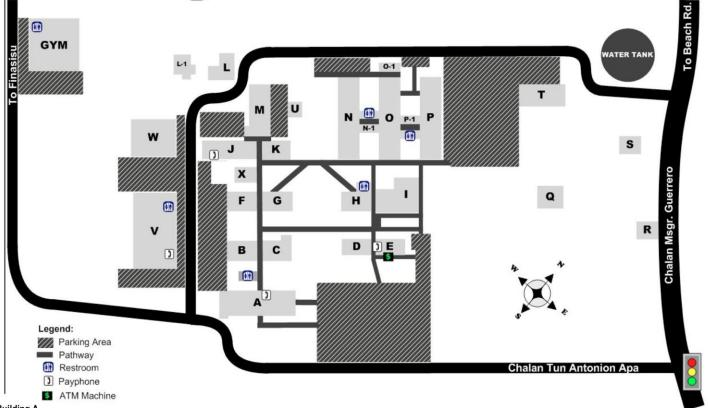
Office of the Director of External Relations

This is a joint publication of the Office of Institutional Effectiveness and the External Relations Office, Northern Marianas College. For more information, please contact Lisa Hacskaylo, Institutional Researcher, at 234-5498 x. 1029, or e-mail <a href="mailto:lisah@nmcnet.edu">lisah@nmcnet.edu</a>.



## **Northern Marianas College**

Saipan Campus Map



#### **Building A**

- Classrooms (1-14)
- Restrooms

#### **Building B**

· Science Classrooms/Laboratories

#### **Building B-1**

- · Communication Room
- · Science Chemical Storage

#### **Building C**

- · Nursing (Offices, Classrooms, Laboratory)
- Restrooms

#### **Building D**

- D-1: Multipurpose Classroom
- D-2: CREES Entomology Lab

#### **Building E**

· Bookstore & Gift Shop

- · CREES (Administration, Cooperative Research, Extension and Education Services)
- Restrooms

#### **Building G**

- · CREES (Administration, Expanded Food & Nutrition Educational Program (EFNEP), 4-H Club, Environmental Quality Research Lab)
- · Adult Basic Education (ABE)

#### **Building H**

- Snack Bar
- Restrooms
- **Building I**
- · Counseling Programs & Services
- · Career Center
- · Student Learning Center
- · Educational Talent Search (ETS) Program
- · Educational Opportunity Center

#### **Building J**

- · Student Center
- · Associated Students of NMC (ASNMC)

· School of Education Classrooms and Offices (West Entrances)

#### **Building K**

- ABE Classrooms
- · Sciences & Math Department
- · Social Sciences & Fine Arts Dept.

#### **Building L**

- Procurement Office
- · Facilities Maintenance Department
- CREES Plant Facilities

- Building L-1

   CREES Plant Nursery
- CREES Aquaculture

#### **Building M**

- Languages & Humanities (Faculty offices, Classrooms)
- English Learning Lab
- Restrooms

#### **Building N**

- Information Services (IS)
- Financial Aid Office (FAO)
- · Office of Admissions & Records (OAR)
- · Finance Office
- Dist. Education Classroom (N-5)
- · Office of Institutional Advancement (Marketing and Public Relations)

#### **Building N-1**

- · OAR Data Entry Office
- WASC Room
- · OAR Files Storage

#### **Building O**

- · Olympio T. Borja Memorial Library
- Archives and Pacific Collections

#### **Building 0-1**

· Administrative Services (Operations Office, Security, Lost & Found Office)

#### Building P

- Board of Regents Conference Room
- · Office of the President
- · Office of the Deans
- Office of Institutional Effectiveness (OIE)
- · Rehabilitation & Human Services Dept.
- Community Development Institute (CDI)
- University Centers for Excellence in Developmental Disabilities (UCEDD)
- Human Resources Office

#### **Building P-1**

- · Board of Regents' Conference Room
- Restrooms

#### **Building Q**

· School of Education (SOE) Classrooms

#### **Building R**

Art Classroom

#### **Building S**

· Curriculum Resource Center

- Building T

   Adult Basic Education (ABE) Program
- Ceramics Classroom

#### **Building U**

· Generator Building

#### **Building V**

- Business Department (Offices, Classrooms)
- · Office of Information Technology
- · School of Ed. RH Office & Classroom
- · Educ. Tech. & Media Services
- Open Computer Lab
- Restrooms

#### **Building W**

- Computer Lab
- Classrooms